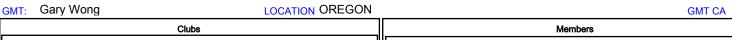


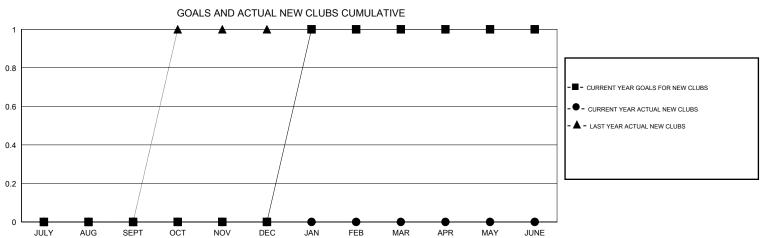
MONTHLY MEMBERSHIP PROGRESS REPORT

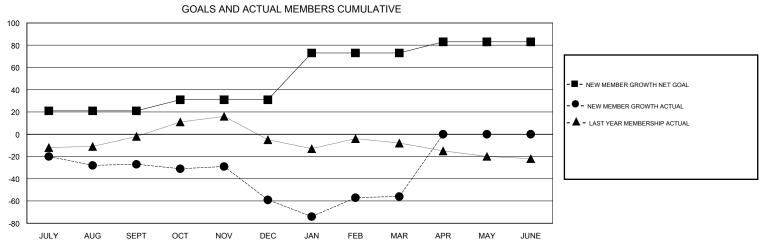
District 36 O

Results as of: 3/31/2017



Clubs				Members				
RESULTS FOR 2016-2017				RESULTS FOR 2016-2017				
QUARTER	NEW CLUB GOAL	NEW CLUBS	DROPPED CLUBS	QUARTER	NEW MEMBER GROWTH NET GOAL (not reinstated or transfers)	NEW MEMBER GROWTH ACTUAL (not reinstated or transfers)	DROPPED MEMBERS ACTUAL (including transfers)	
JULY/AUG/SEPT	0	0	0	JULY/AUG/SEPT	21	15	42	
OCT/NOV/DEC	0	0	3	OCT/NOV/DEC	10	32	64	
JAN/FEB/MAR	1	0	0	JAN/FEB/MAR	42	33	30	
APR/MAY/JUNE	0	0	0	APR/MAY/JUNE	10	0	0	





DROPPED CLUBS: 3 DROPPED MEMBERS		23 CLUBS OF 43 ADDED 1 OR MORE NEW MEMBERS	GENDER DISTRIBUTION MALE 633 (60.75%) FEMALE 409 (39.25%)		
DECEASED	13	CLICK HERE FOR CUMULATIVE	TOTAL FAMILY UNIT MEMBERS		248
CLUB CANCELLED OTHER	29 94	MEMBERSHIP DATA	FAMILY MEMBERS PAYII	NG HALF	129
TOTAL	136		5023		